endowment update

for the periods ended **December 31, 2019**

THE UNIVERSITY OF MINNESOTA FOUNDATION

Designated by the University of Minnesota's Board of Regents as the central development office for the University, the U of M Foundation (UMF) plays a key role in supporting greatness across all five U of M campuses. UMF accomplishes this by raising gifts from individuals and organizations, investing funds for maximum impact, and stewarding gifts to ensure they are used as donors intended. Donors who wish to leave a lasting legacy at the University of Minnesota may choose to make endowed gifts to create new funds or contribute to existing funds. These funds are pooled and invested together as the UMF endowment. UMF manages the investment and spending of approximately 6,000 endowed funds, each one representing a vision for improving lives and creating a brighter tomorrow.

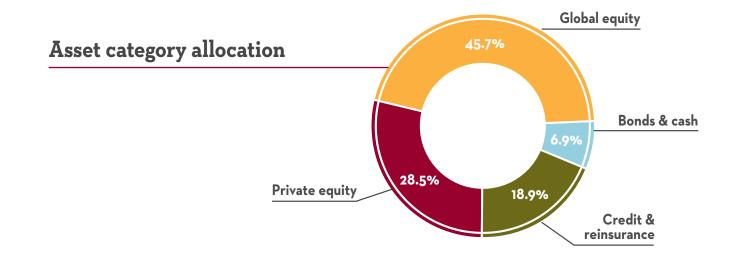
Managing and investing the endowment

The endowment portfolio is invested by UMF Investment Advisors (UMFIA), a nonprofit subsidiary formed by UMF's Board of Trustees in 1998 to provide dedicated, professional active portfolio management. UMFIA has a board of directors that includes representation from the UMF Board of Trustees as well as from UMF leadership (see back page).

Investment strategy

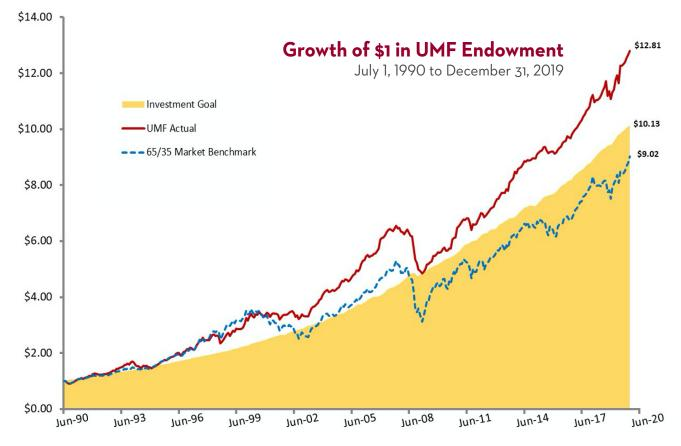
The UMF endowment portfolio is uniquely structured and managed to meet two goals: preserve the real purchasing power of endowed gifts for the long term while simultaneously supporting a meaningful and dependable rate of spending, currently 4.5% of a fund's average market value over the previous 20 quarters. The portfolio is highly diversified and actively managed and has less reliance on traditional common stock exposure than what is found in a standard 65/35 equity/bond mix. The goal is to maintain stability and capture equity-like returns over the long term, while avoiding the effects of sharp and prolonged market declines. This means that, while on average, UMF's returns will not experience the highest highs, they will also avoid the lowest lows.

This strategy is designed to create predictable and stable funding over the long term; however, year-to-year shortterm results will often look different from those of our peers and the standardized 65/35 market benchmark.



How has the UMF endowment performed over the long term?

The UMF endowment has performed well over the long term, making it possible for funds to provide predictable and stable funding to support their designated programs. The chart below shows the growth of \$1 invested in the endowment in 1990 compared with the Foundation's investment goal and a 65/35 market benchmark. Since the inception of UMFIA, our portfolio return has exceeded market benchmark returns by +2.4% annually, with less downside risk.



Investment results

For the periods ended December 31. Total value of UMF endowment: \$2.6 billion.

Year	Actual	Goal	Policy Benchmark ¹	65/35 Benchmark²
1-Year	17.0%	7.4%	16.8%	20.2%
5-Year	7.7%	6.9%	7.0%	6.7%
10-Year	8.7%	7.0%	8.2%	7.2%
Since inception ³	7.8%	7.9%	6.9%	5.4%

¹**The policy benchmark** helps measure how well UMFIA is implementing its investment policy. Its components and asset class weightings are based on the portfolio's asset allocation policy.

²The 65/35 market benchmark is a weighted blend of stock and bond indices (65% equities and 35% bonds).

³January 1999.

The investment goal is to achieve an annualized return of 5% in excess of inflation in order to cover the 4.5% spending rate as well as administrative fees. For the one-year period ended December 31, 2019, the endowment pool returned +17.0%. This performance lagged the one-year market benchmark return of +20.2%, due primarily to UMF's long-term investment strategy, which relies less on common stock exposure than the market benchmark.

Administrative fees

The UMF Board of Trustees establishes fee policies with the objective of keeping fees low to reflect a strong commitment to administrative efficiency. The current annual fee on endowment funds is 1% of the fund's market value. For quasi-endowments, the annual fee is 1.5% of the fund's market value. These fee rates have not increased since 2008.

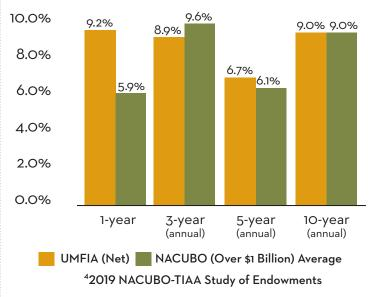
UMF performance compared to our peer group

The chart at right illustrates UMF's performance relative to our peer group: college and university endowments with assets greater than \$1 billion.

UMF's long-term investment strategy will frequently generate one-year returns that will be in the outer quartiles—either high or low—of the distribution of peer returns. More meaningful comparisons are found over the three- to five-year periods, when this variation declines.

Performance vs. peer group⁴

As June 30, 2019. Please note that the investment results shown on the preceeding page are as of December 31 and will differ from the values reflected here.



Spending the endowment

What is the endowment spending policy?

The UMF Board of Trustees establishes the endowment spending policy. The current spending rate is 4.5% of a fund's trailing average market value over the previous 20 quarters (5 years). These dollars, called the fund's "payout," are transferred to a spending account and made available each year to support the fund's designated program. Funds designated as quasi-endowments allow spending of up to 20% of fund value annually.

Honoring donor intent

One of UMF's most critical responsibilities is to ensure that gifts are used in accordance with donor intent. Stringent controls are in place, and UMF staff work in partnership with the U of M units to monitor funds and optimize the utilization and impact of gifts for their designated purposes. Endowment funds and cash gifts provided \$211 million in funding to fuel greatness at the U of M in fiscal year 2019

2020 UMFIA Board of Directors

Fred R. Friswold,*§ Chair Emeritus B. Kristine Johnson,* Chair Jeffery V. Bailey, CFA Peter M. Grant Erwin A. Kelen* Ross Levin* Douglas A. Neimann Marcia L. Page Kathleen L. Pickard**§ Kathleen M. Schmidlkofer** Theresa B. Ward*

*UMF Board of Trustees **UMF leadership, ex officio member §Non-voting member

2020 UMF Board of Trustees

OFFICERS:

Lynn Casey, Chair John E. Lindahl, Vice Chair Shari L. Ballard,[‡] Vice Chair Philip E. Soran, Treasurer Thomas G. Olson, Secretary Ross Levin, Past Chair Kathleen M. Schmidlkofer, President and CEO

OTHER MEMBERS:

Thomas J. Anderson[‡] Scott Augustine, M.D. Ruth Bachman[‡] Richard B. Beeson, Jr.[‡] Mary K. Brainerd[‡] Blythe A. Brenden Dorothy J. Bridges Rebecca A. Crooks-Stratton[‡] Michael B. Fiterman Joan T.A. Gabel[‡] Julie E. Gilbert Archie J. Givens, Jr. Kenneth C. Glaser Kurt E. Heikkila Susan S. Hoff Deborah L. Hopp Russell Huffer Ezell Jones Erwin A. Kelen Beth Kieffer Leonard Richard L. Lindstrom, M.D.

Margaret E. Lucas[‡] David J. McMillan[‡] David J. Meyer[‡] Virginia H. Morris David C. Mortenson Abdul M. Omari, Ph.D. Richard T. Ostlund, J.D. Michael F. Roman Roger J. Sit Esta E. Stecher Erik M. Torgerson[‡] Bradford W. Wallin Theresa B. Ward Penny A. Wheeler, M.D. Jacqueline R. Williams-Roll Simon KaWo Wong[‡]

LIFE TRUSTEES:

Robert E. Buuck James R. Campbell Fred R. Friswold Luella G. Goldberg Stanley S. Hubbard B. Kristine Johnson Elliot S. Kaplan Duane R. Kullberg Nancy E. Lindahl Walter F. Ling Susan I. Marvin Walter F. Mondale Wenda W. Moore Marilyn Carlson Nelson Stephen R. Pflaum Thomas H. Swain Donald F. Wright

[‡]Regent-nominated trustees

These lists reflect board membership as of March 1, 2020. For current lists, please visit *z.umn.edu/umfia* and *z.umn.edu/umf-bot*.



ookston Duluth Morris Rochester Iwin Cit

driven.umn.edu

If you have questions or would like more information, please contact us:

University of Minnesota Foundation

McNamara Alumni Center 612-624-3333 / 800-775-2187 *driven.umn.edu*

Additional financial information also is available online at **driven.umn.edu/ about-umf/financial**.